

Edit View Insert Unline Uptions 1005 Window Help Save project 畫 X 道 主 X 为主 (44 页 道 田 田 田 田 侯 Ø Go online)/

Portal_Basic_Controller

Devices & networks

12 E F

SIEMEN

Engineered with TIA Portal

Be flexible thanks to networking possibilities

IN THE PERFECT

PROFINET_1

10 device IM 15

17

AS-1_1

jijiji

Basic Controller SIMATIC S7-1200

siemens.com/s7-1200

Portal view

HMI 1 KTP600 Basi.

SIAVE T SINAMICS G.

11

PROFIBUS

AS-i F Slave

PROFINET_2

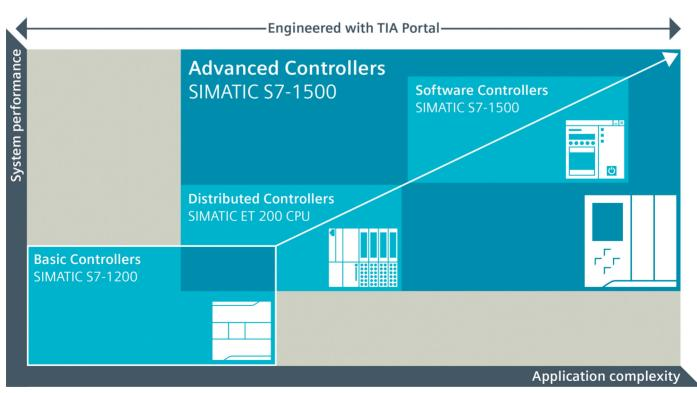
Basic Controller SIMATIC S7-1200 All in one!

SIMATIC S7-1200 Basic Controllers are the ideal choice when it comes to performing automation tasks in the lowto mid-performance range with maximum flexibility and efficiency. They deliver convincing results thanks to their comprehensive range of technological functions and integrated I/Os, as well as their compact, space-saving design. Thanks to standardized remote control protocols, you can connect SIMATIC S7-1200 controllers directly to your control center without any programming effort.

A further decisive benefit is the incorporation of all SIMATIC controllers into the Totally Integrated Automation Portal (TIA Portal): all SIMATIC controllers have access to a shared database, a standardized operating concept, and integrated services, such as communication protocols like PROFINET.

That means reduced engineering effort and faster commissioning for you. The user-friendly and innovative operation of the TIA Portal, as well as the integrated system diagnostics, also contribute to efficient working.

SIMATIC controllers support automation solutions that are scalable in performance and functionality, and thus cost-efficient in every case. The functionality of the SIMATIC S7-1200 controllers is seamlessly continued by the SIMATIC S7-1500 controllers that have been developed for more complex tasks and that are also available in a compact version. This universality means you benefit from uniform sequences and thus maximum efficiency in engineering, operation, and maintenance, and when migrating to new systems.



Scalable performance and functionality for consistent and efficient engineering: The functionality of the SIMATIC S7-1200 controllers is seamlessly continued by the SIMATIC S7-1500 devices. This makes subsequent expansions easier and more cost-effective.


l/Os

1/05		Article No.
	Signal modules – digital	Afficie No.
and the second second	DI 8 x 24 V DC	6ES7221-1BF32-0XB0
	DI 16 x 24 V DC	6ES7221-1BH32-0XB0
	DQ 8 x 24 V DC 0.5 A	6ES7222-1BF32-0XB0
	DQ 16 x 24 V DC 0.5 A	6ES7222-1BH32-0XB0
	DQ 8 x RLY 30 V DC/250 V AC 2 A	6ES7222-1HF32-0XB0
	DQ 16 x RLY 30 V DC/250 V AC 2 A	6ES7222-1HH32-0XB0
	DQ 8 x RLY Switchable 30 V DC/250 V AC 2 A	6ES7222-1XF32-0XB0
	DI/DQ 8 x 24 V DC / 8 x 24 V DC 0.5 A	6ES7223-1BH32-0XB0
	DI/DQ 16 x 24 V DC / 16 x 24 V DC 0.5 A	6ES7223-1BL32-0XB0
	DI/DQ 8 x 24 V DC / 8 x RLY 30 V DC, 250 V AC 2 A	6ES7223-1PH32-0XB0
	DI/DQ 16 x 24 V DC / 16 x RLY 30 V DC, 250 V AC 2 A	6ES7223-1PL32-0XB0
	DI/DQ 8 x 120/250 V AC / 8 x RLY 30 V DC, 250 V AC 2 A	6ES7223-1QH32-0XB0
	Signal modules – analog	
	AI 4 x 13 bits ±10 V DC, ±5 V DC, ±2.5 V DC or 4–20 mA	6ES7231-4HD32-0XB0
	AI 8 x 13 bits ±10 V DC, ±5 V DC, ±2.5 V DC or 4–20 mA	6ES7231-4HF32-0XB0
	AI 4 x 16 bits ±10 V DC, ±5 V DC, ±2.5 V DC,	6ES7231-5ND32-0XB0
	±1.25 V DC or 4–20 mA	
	AI 4 x RTD x 16 bits	6ES7231-5PD32-0XB0
	AI 8 x RTD x 16 bits	6ES7231-5PF32-0XB0
	AI 4 x TC x 16 bits	6ES7231-5QD32-0XB0
	AI 8 x TC x 16 bits	6ES7231-5QF32-0XB0
	AQ 2 x 14 bits ±10 V DC or 4–20 mA	6ES7232-4HB32-0XB0
	AQ 4 x 14 bits ±10 V DC or 4–20 mA	6ES7232-4HD32-0XB0
	Al/AQ 4 x 13 bits ±10 V DC, ±5 V DC,	6ES7234-4HE32-0XB0
* A minutes of	± 2.5 V DC or 4–20 mA / 2 x 14 bits ± 10 V DC or 4–20 mA	0137234-411132-0800
	Signal modules – fail-safe	
The second second	F-DQ RLY 2 x 5 A 30 V DC/250 V AC	6ES7226-6RA32-0XB0
100 100 100 100 100 100 100 100 100 100	F-DQ 4 x 2 A 24 V DC	6ES7226-6DA32-0XB0
	F-DI 16 x 24 V DC	6ES7226-6BA32-0XB0
	Technology modules	
	SM 1238 Energy Meter 480 V AC	6ES7238-5XA32-0XB0
	SM 1281 Condition Monitoring	6AT8007-1AA10-0AA0
	SM 1278 IO-Link Master	6ES7278-4BD32-0XB0
	SIWAREX WP231, Platform/Hopper Scale	7MH4960-2AA01
	SIWAREX WP241, Belt Scale	7MH4960-4AA01
	SIWAREX WP251, Dosing, Batching Scale	7MH4960-6AA01
	Signal boards – digital	
	DI 4 x 5 V DC 200 kHz	6ES7221-3AD30-0XB0
	DI 4 x 24 V DC 200 kHz	6ES7221-3BD30-0XB0
	DQ 4 x 5 V DC 0.1 A 200 kHz	6ES7222-1AD30-0XB0
	DQ 4 x 24 V DC 0.1 A 200 kHz	6ES7222-1BD30-0XB0
	DI 2 x 24 V DC/DQ 2 x 24 V DC 0.5 A	6ES7223-0BD30-0XB0
	DI 2 x 5 V DC/DQ 2 x 5 V DC 0.1 A 200 kHz	6ES7223-3AD30-0XB0
	DI 2 x 24 V DC/DQ 2 x 24 V DC 0.1 A 200 kHz	6ES7223-3BD30-0XB0
	Signal boards – analog	
<u>10</u> 21e	AQ 1 x 12 bits ±10 V DC or 0–20 mA	6ES7232-4HA30-0XB0
80 e	AI 1 x 12 bits ±10 V DC, ±5 V DC, ±2.5 V DC or 0–20 mA	6ES7231-4HA30-0XB0
100 Proves	AI 1 x RTD x 16 bits, type: Platinum (Pt)	6ES7231-5PA30-0XB0
	AI 1 x TC x 16 bits, types: J, K, voltage range: ± 80 mV	6ES7231-5QA30-0XB0
Engineering Framew	ork	
		Article No.
	SIMATIC STEP 7 Basic V15	Download: 6ES7822-0AE05-0YA5 DVD: 6ES7822-0AA05-0YA5
Totaly Integrated Automation Portal	Software Update Service SIMATIC STEP 7 Basic	Download: 6ES7822-0AE00-0YY0 DVD: 6ES7822-0AA00-0YL0




ES7822-0AE05-0YA5 22-0AA05-0YA5
ES7822-0AE00-0YY0 22-0AA00-0YL0
ES7822-0AE05-0YE5 22-0AA05-0YE5
ES7833-1FB15-0YH5 33-1FB15-0YA5
ES7833-1FB15-0YK5 33-1FB15-0YE5

Our product portfolio at a glance



CPUs

		Article No.
	Standard CPUs	
uns s	CPU 1211C	
	50 KB program memory, DI 6 x 24 V DC, DQ 4 x 24 V DC or 4	x RLY, AI 2 x 0–10 V DC
Provide and a second se	DC/DC/DC	6ES7211-1AE40-0XB0
	AC/DC/RLY	6ES7211-1BE40-0XB0
	DC/DC/RLY	6ES7211-1HE40-0XB0
	CPU 1212C	
Hanna INSIS	75 KB program memory, DI 8 x 24 V DC, DQ 6 x 24 V DC or 6	x RLY, AI 2 x 10 bits 0–10 V DC
The second se	DC/DC/DC	6ES7212-1AE40-0XB0
	AC/DC/RLY	6ES7212-1BE40-0XB0
	DC/DC/RLY	6ES7212-1HE40-0XB0
New York	CPU 1214C	
	100 KB program memory, DI 14 x 24 V DC, DQ 10 x 24 V DC o	or 10 x RLY, AI 2 x 0–10 V DC
Date of the second seco	DC/DC/DC	6ES7214-1AG40-0XB0
	AC/DC/RLY	6ES7214-1BG40-0XB0
	DC/DC/RLY	6ES7214-1HG40-0XB0
and an and a second second	CPU 1215C	
1455	125 KB program memory, DI 14 x 24 V DC, DQ 10 x 24 V DC o	or 10 x RLY, AI 2 x 0–10 V DC,
11 general general March 1	AQ 2 x 0–20 mA DC, 2 x PROFINET Port	
	DC/DC/DC	6ES7215-1AG40-0XB0
	AC/DC/RLY	6ES7215-1BG40-0XB0
	DC/DC/RLY	6ES7215-1HG40-0XB0
1155 (File)	CPU 1217C	
The second se	150 KB program memory, DI 10 x 24 V DC, DI 4 x RS422/485,	DQ 6 x 24 V DC, DQ 4 x RS422/485,
	AI 2 x 0–10 V DC, AQ 2 x 0–20 mA, 2 x PROFINET Port	
	DC/DC/DC	6ES7217-1AG40-0XB0
	F-CPUs	
	CPU 1212FC	
	100 KB program memory, DI 8 x 24 V DC, DQ 6 x 24 V DC or 6	5 x RLY, AI 2 x 10 bits 0–10 V DC
	DC/DC/DC	6ES7212-1AF40-0XB0
	DC/DC/RLY	6ES7212-1HF40-0XB0
Participation of the second se	CPU 1214FC	
100 E	125 KB program memory, DI 14 x 24 V DC, DQ 10 x 24 V DC o	or 10 x RLY, AI 2 x 0–10 V DC
Surrey Street	DC/DC/DC	6ES7214-1AF40-0XB0
	DC/DC/RLY	6ES7214-1HF40-0XB0
The second second second	CPU 1215FC	
1928	150 KB program memory, DI 14 x 24 V DC, DQ 10 x 24 V DC o	or 10 x RLY, AI 2 x 0–10 V DC, AQ 2 x 0–20 mA DC,
1000	2 x PROFINET Port	
	DC/DC/DC	6ES7215-1AF40-0XB0
	DC/DC/RLY	6ES7215-1HF40-0XB0



Starter Kits S7-1200 Article No. Content: SIMATIC STEP 7 Basic in TIA Portal and CPU 1212C AC/DC/RLY or CPU 1212FC DC/DC/RLY in Package 5 6ES7212-1BD34-4YB0 Package 1: SIMATIC S7-1200 Starter Kit Package 2: 6AV6651-7HA01-3AA4 SIMATIC S7-1200 + KP300 Basic Panel Starter Kit Package 3: 6AV6651-7KA01-3AA4 SIMATIC S7-1200 + KTP400 Basic Panel Starter Kit 6AV6651-7DA01-3AA4 Package 4: SIMATIC S7-1200 + KTP700 Basic Panel Starter Kit Package 5: 6ES7212-1HF41-4YB0 SIMATIC S7-1200 F-CPU Starter Kit + F-DI and F-DQ Signal Module Communication modules Article No. Serial interface 6ES7241-1AH32-0XB0 CM 1241 RS232 CM 1241 RS422/485 6ES7241-1CH32-0XB0 AS interface 3RK7243-2AA30-0XB0 CM 1243-2 AS-i Master DCM 1271 AS-i Data Coupler 3RK7271-1AA30-0AA0 PROFIBUS CM 1242-5 PROFIBUS DP-Slave 6GK7242-5DX30-0XE0 6GK7243-5DX30-0XE0 CM 1243-5 PROFIBUS DP-Master **Mobile wireless** 6GK7242-7KX31-0XE0 CP 1242-7 GPRS CP 1243-7 LTE 6GK7243-7KX30-0XE0 (EU) 6GK7243-7SX30-0XE0 (US) Ethernet/Telecontrol CP 1243-1 Security (Firewall, VPN), 6GK7243-1BX30-0XE0 Telecontrol Protocol (DNP3, IEC 60870-5-140, Telecontrol Basic) CP 1243-8 IRC 6GK7243-8RX30-0XE0 Telecontrol Protocols (SINAUT ST7, DNP3, IEC 60870-5-140) Identification 6GT2002-0LA00 RF120C Communication board CB 1241 RS485 6ES7241-1CH30-1XB0 Partner product

can be ordered via HMS

HMS CM CAN Open

		Article No.
	PM 1207	6EP1332-1SH71
/stem accessorie	5	
		Article No.
	SIMATIC memory card	
	SIMATIC memory card 4 MB	6ES7954-8LC02-0AA0
SIEMENC	SIMATIC memory card 12 MB	6ES7954-8LE03-0AA0
5 SIMATIC 9 MEMORY CARD	SIMATIC memory card 24 MB	6ES7954-8LF03-0AA0
SMC_01e8c61c04 2 GB S C-BD ES:01	SIMATIC memory card 256 MB	6ES7954-8LL03-0AA0
	SIMATIC memory card 2 GB	6ES7954-8LP02-0AA0
85070011	SIMATIC memory card 32 GB	6ES7954-8LT03-0AA0
6ES7954-8LP01-0AA0	Miscellaneous	
	Battery board, long-term backup of the real-time clock/RTC	6ES7297-0AX30-0XA0
	Extension cable for signal module, 2 m	6ES7290-6AA30-0XA0
	CSM 1277, 4-Port unmanaged Switch, 4 x RJ45,	6GK7277-1AA10-0AA0
	10/100 Mbit/s	
perator control a	nd monitoring	
perator control a		Article No.
	SIMATIC HMI KP300 Basic Mono	6AV6647-0AH11-3AX0
	3"-FSTN display, push buttons, black-white	5/10047 5/1111 5/110
	four-color backlight	
SWATCHAR	SIMATIC HMI KTP400 Basic Color	6AV2123-2DB03-0AX0
	4" widescreen TFT display, touch screen + push buttons,	
	65,536 colors	
	SIMATIC HMI KTP700 Basic Color	6AV2123-2GB03-0AX0
	7" widescreen TFT display, touch screen + push buttons,	
	65,536 colors	
والمتعالمات تعالم تعالماته المتع		
	SIMATIC HMI KTP900 Basic Color	6AV2123-2JB03-0AX0
	9" widescreen TFT display, touch screen + push buttons,	6AV2123-2JB03-0AX0
		6AV2123-2JB03-0AX0

Related topics

HMI

Equipped with numerous functions and available in different performance classes, each SIMATIC Panel enables efficient machine-oriented operator control and monitoring of your plants. You can find information in the Siemens Industry Mall or at siemens.com/hmi

SIPLUS extreme

Specially refined automation and drive components for use under especially demanding environmental conditions. You can find information on SIPLUS extreme in the Siemens Industry Mall or at siemens.com/siplus-extreme

SINAMICS converters

Whether it involves efficient pumping, ventilation and compression or precise movement, finishing or processing – the number of applications for converters is almost infinite. SINAMICS offers the right converter for every requirement. You can find information in the Siemens Industry Mall or at siemens.com/sinamics

Identification systems

Automatic data acquisition using RFID or 1D and 2D codes enables you to create production and logistics processes that are economically viable. You can find information in the Siemens Industry Mall or at siemens.com/ident

Teleservice

Remote diagnostics and remote maintenance over the Internet enable fast and reliable access to distant machines and plants at any time. Siemens offers a complete product range for teleservice applications – with security functionality as well. You can find more information at siemens.com/teleservice

SIPLUS CMS1200

The Condition Monitoring System of the SIMATIC S7-1200 can permanently monitor the status of mechanical components. It enables changes caused by wear or due to other damage to be detected earlier based on documented trends – and to be rectified before a plant shutdown can occur. You can find information at siemens.com/siplus-cms1200

Configurator

TIA Selection Tool

You can use the TIA Selection Tool to select, configure and order devices for Totally Integrated Automation (TIA). It not only combines the familiar configurators for automation technology in a single tool, but can do much more. www.siemens.com/tia-selection-tool

This is what the S7-1200 controllers offer you:

- Innovative design and easy operation Compact construction with integrated I/Os and flexibility due to the board concept
- Security Integrated Security thanks to protected access to the CPU and program copy protection
- Technology Integrated Incorporated functions and flexible connection of drives
- Versatile diagnostics System diagnostics indicate error messages in plaintext in the TIA Portal on the HMI or web server

- Efficient engineering With SIMATIC STEP 7 Basic in the TIA Portal
- Safety Integrated Fail-safe CPUs for the execution of standard and safety-related programs
- Flexible integration into all network structures PROFINET, PROFIBUS, AS-i, IO-Link, CANopen or even connection to remote control centers
- Use in extreme ambient conditions as SIPLUS S7-1200 version
- Condition Monitoring Early detection of mechanical damage

A single controller for standard and safety

The S7-1200 CPUs with Safety Integrated can additionally assume the monitoring of safety functions – e.g. protective door with tumbler. The fail-safe sensors and actuators are integrated either centrally via fail-safe signaling modules or in a distributed manner via PROFIsafe.

Advantages at a glance

- Optimum integration of the safety functions into the overall sequence of production processes
- Efficient engineering in the TIA Portal
- Savings can be made even with just using a few safety features

Standard controller in combination with an external safety-relay solution



- Complex wiring of the safety function (for feedback and possible functional dependencies)
- Fault diagnosis only possible by means of onboard LEDs and not on a central HMI panel

Integrated safety solution with a fail-safe controller of the S7-1200 series



- Reduced effort required for wiring: All information (e.g. signal states and diagnoses) is already available in the system
- Efficient fault diagnosis centrally on an HMI panel

Published by Siemens AG 2018

Digital Factory P.O. Box 48 48 90026 Nuremberg, Germany

Article No.: DFFA-B10053-03-7600 Printed in Germany Dispo 06336 05186.0

Subject to changes and errors.

The information given in this document only contains general descriptions and/or performance features which may not always specifically reflect those described, or which may undergo modification in the course of further development of the products. The requested performance features are binding only when they are expressly agreed upon in the concluded contract.

Siemens offers automation and drives products with industrial security functions that support safe operation of the plant or machine. They are an important component in a holistic industrial security concept. With this in mind, our products undergo continuous development. We therefore recommend that you keep yourself informed with respect to our product updates, and that you only use the latest versions in each case. You can find information on this at: http://support.automation.siemens.com. There you can also register for a newsletter specifically about these products.

To ensure the secure operation of a plant or machine, it is also necessary to take suitable preventive action (e.g. cell protection concept) and to integrate the automation and drive components into a state-ofthe-art, holistic industrial security policy for the entire plant or machine. Products used from other manufacturers should also be taken into account here. For more information, go to www.siemens.com/industrialsecurity

Follow us at twitter.com/siemensindustry youtube.com/siemens

Basic Controller SIMATIC S7-1200:

- SIMATIC S7-1200 with PROFIsafe and Energy Meter module
- Automation Tasks (Tutorials)
- Customer references

Discover more: siemens.com/s7-1200

Note

Product HMS CM CAN Open is a product of Product Partner HMS, and can only be obtained from HMS.

Product Partners are external companies outside of Siemens AG and its affiliated companies. Information and descriptions of products from Product Partners are non-binding, and are the responsibility of the Product Partners. These products are manufactured independently by the relevant Product Partner on its own responsibility, and are distributed and delivered under its general terms and conditions of business and delivery. Unless compulsory by law, Siemens assumes no liability or warranty for these products or for the connection with these products of the Product Partners. Please also observe the note on the disclaimer of liability and the use of hyperlinks*.

*Disclaimer of liability

This information and the descriptions have been compiled with great care. However, it is not possible for Siemens to check the completeness, correctness and currentness of the data supplied by Product Partners. The possibility that individual items of information might be incorrect, incomplete, or not up-to-date cannot therefore be ruled out. Unless compulsory by law, Siemens assumes no liability for the usability of the data or of the products for the user per se.