VERSICHARGE AC CHARGING SYSTEMS

Simply charge everywhere

siemens.com/versicharge



Simply charge everywhere – with VersiCharge



The ideal charging station for every application

Charging an EV in a private location places different demands on a charging system than it does on a public charging station. That's why the VersiCharge portfolio includes versions for commercial applications in addition to a solution for safe, easy, reliable, and convenient charging at home.

There are options and functions specifically designed for commercial demands: for example, there's the option to incorporate an LTE modem for connecting to cellular networks. VersiCharge provides a scalable charging range up to 22 kW, and to save space they can be wall- or pole-mounted in locations like parking areas.

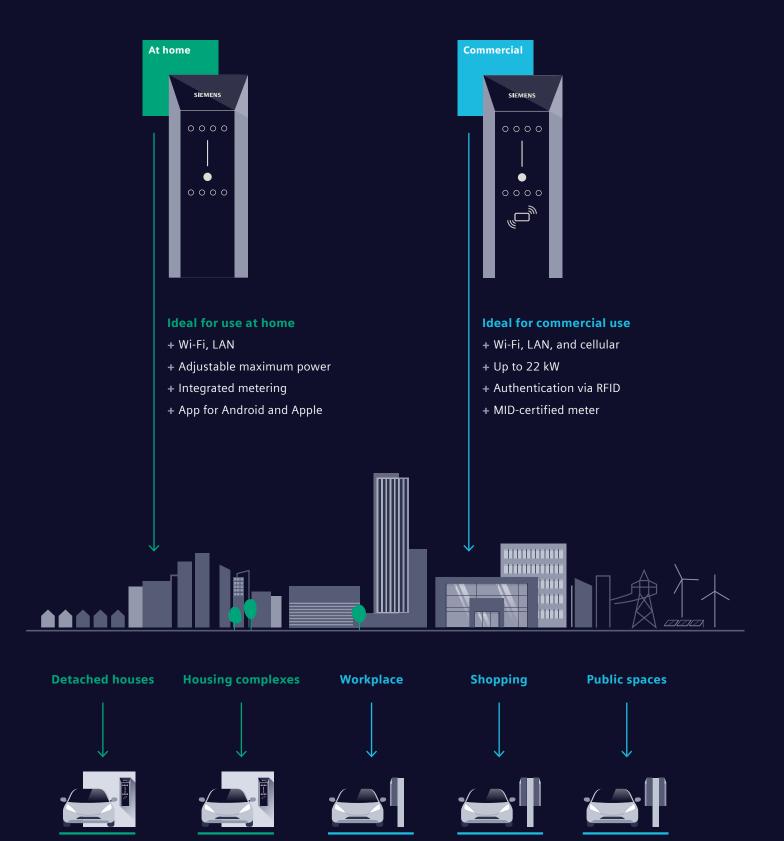


Versatility for everyone, everywhere



- Housing complexes
- Apartment buildings
- Detached houses

The right configuration for every use



Wide range of **opportunities**

Key features

Compatibility with a wide variety of electric vehicles and applicable charging standards – plus ease of use and comfort functions like delayed charging – ensure high levels of customer convenience.



* See siemens.com/versicharge for available combinations

VersiCharge highlights

- Power up to 22 kW (can be reduced to meet regional requirements)
- Graphic LED indicators
- RFID card identification
- Updates over the air
- Mobile app for Apple and Android
- Housing certified in accordance with IP54 and IK10

Options

A variety of options are available for the VersiCharge charging systems*:



Communication via GSM, LTE, and 4G, with pre-installed SIM card and data plan as options



Fixed Type 2 charging cable as an alternative to the Type 2 charging socket



Shutter that covers contacts in Type 2 charging socket: required in some European countries

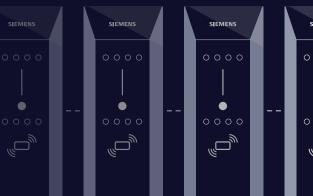
Digital integration in every environment: Easy, flexible, scalable.

Smart charging systems with cloud access can do much more than supply vehicles with electricity. To easily implement and expand your options, VersiCharge provides a wide range of communication choices.

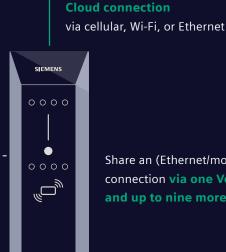
Everything communicates

securely via the cloud

- + Mobile app for configuration, control, and monitoring
- + Backend connection (OCPP) for payment systems, load management, and access control
- + Managed firmware updates





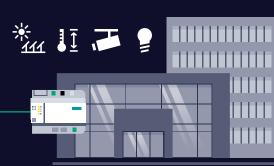


Share an (Ethernet/mobile) Internet connection via one VersiCharge and up to nine more via Wi-Fi





Building integration optional via Modbus TCP or RTU



Sifinity Go mobile app



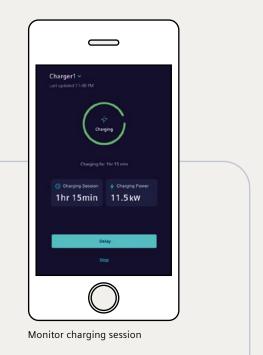
Sifinity Go lets you seamlessly manage your VersiCharge. It allows you to easily onboard single or multiple chargers to your user account via QR code scanning. The home menu gives you information on the charger's status and live session data while also providing control functions like delayed charging. This feature allows you to take advantage of variable electricity tariffs from your energy supplier. The usage menu offers a detailed overview on your past charging sessions on a daily, weekly, monthly, and annual basis. The settings menu also lets you remotely configure charger settings including RFID authentication and the maximum charging current provided by the EV charger.



Seamless configuration of multiple chargers



Adjust charger-related settings





Overview of past energy usage

Download for Android from app store Download for iOS from app store





Ready for Charging Select Dury Time 2 h 4 h 6 h 8 n Curcel

Delay your charging

VersiCharge: Benefits for users and operators



Easy to install and set up

- Mobile and desktop apps
- Video tutorials show every step
- Fast and cost-saving





Intuitive operation


- Easy-to-understand LED indicators
- User app for monitoring, control, and reports
- Integrated cable management
- Remote updates that keep your charging system up to date at all times
- Elegant design




Secure and robust

- DC residual-current detection
- High charging performance up to 22 kW
- Suitable for outdoor use (IP54 and IK10)







Scalable and flexible

- Broad model range with appropriate options
- Power can be limited to meet regional requirements
- Pole or wall mounting
- Many communication options
- Entire system can be remotely monitored and controlled
- Integration in facility management (for example, Desigo CC)

Technical data

VersiCharge wallbox

AC nominal input		
Voltage	V	Single-phase: 230 (–20% +15%)/three-phase: 230/400 (–20% +15%)
Rated current settings	А	10/13/16/20/32
Frequency	Hz	50/60
Network type		TT/TN
Cable cross-section (power cable)		1.5 10 mm ² (depending on the max. current setting)

AC output

Rated power	kW	Single-phase: up to 7.4/three-phase: up to 22
Outlet options		Type 2 socket (shutter optional), 32-A/cable with type 2/32-A coupling
Current of connected cal	bles	
(max.)	Α	32
Cable lengths	m	7

Environmental conditions

Operating environment		Indoor and outdoor
Operating temperature	°C	-30 +50
		Direct sunlight can influence the operating temperature
Operating altitude	m	2,000 above sea level
Relative humidity	%	5 98 (no condensation)

Mechanical specifications

Enclosure protection		IP54
		IK10
Color		Silver metallic (Pantone 10077), Black
Mounting options		Wall and pole mounting
Overall dimensions W x	D x H mm	180 x 158/178 x 446
Weight	kg	Models with charging cable 7.8 Models with charging socket 4.3

General specifications

Charging mode	Mode 3
Charging status LEDs	Charging state, time delay, authentication, error codes
Communication/status LEDs	Network connection status, device management status
Shared network access	For shared communication via one VersiCharge and up to nine more
User authentication	RFID card (local whitelist, MiFare)
Network connection	Ethernet, Wi-Fi 2.4 GHz, Modbus RS-485, Modbus TCP/IP, optional GSM, LTE, 4G
Configuration	Via Sifinity Go mobile app or VersiCharge Configurator for PC
Electric safety device	Ground-fault monitoring 30 mA AC/6 mA DC, undervoltage,
	overvoltage, overcurrent +10% above configured threshold,
	min. +2A/5s, overvoltage category III
Metering options	Integrated MID counter, Class B (± 1%)
Software upgrades	Over-the-air (OTA) software updates
Load management	Via OCPP or Modbus
Norms and standards	
Charging standards	HD 60364 series; EN IEC 61851-1; EN IEC 63000; EN IEC 62196-1; EN IEC 62196-2; EN IEC 62955; EN 17186; EN 61000-3-12; EN 300 328; EN 301 893; EN 300 330; EN 301 511; EN 301 908; IEC 62311; EN 50470-1;

	EN 50470-3
Communication protocol	Compatible with OCPP 1.6J, upgradeable to OCPP 2.0
EMC standards	EN IEC 61851-21-2; EN 61000-3-2/3/11; EN 61000-6-2/3; EN 301 489; EN 55032; EN 55035
Certifications and conformity	REACH, RoHS, CE, WEE

About Siemens eMobility

eMobility is already part of our everyday. And we are committed to anchoring this even more in everybody's daily lives by offering a charging infrastructure that is smart, efficient and innovative – and which makes mobility more sustainable ultimately.

And how do we do this?

By building an ecosystem to tackle the challenges of a complex world together. By cooperating with OEMs, utilities, fleet operators, companies, cities and customers alike – while bringing in the sound knowledge in energy supply, grids, mobility and buildings from a technology company that has been transforming the everyday for a 175 years. By connecting the real and the digital worlds with our IoT-enabled hardware, software solutions and service offerings that help customers and users save time, resources and costs.

And finally, with innovations like wireless or megawatt charging providing solutions for the challenges ahead. Our portfolio is designed for every use case in almost every region of the world – be it at home, at work, at bus stations, or within company depots.

To make a long story short: by electrifying mobility and making it more sustainable, we transform the everyday for a better tomorrow.

siemens.com/emobility

Published by Siemens AG

Smart Infrastructure eMobility Siemenspromenade 10 91058 Erlangen Germany

Article No. SIDS-B10056-02-7600 TH S28-230070 BR 0223

© Siemens 2024

Status 10/2024

Subject to changes and errors. The information given in this document only contains general descriptions and/or performance features which may not always specifically reflect those described, or which may undergo modification in the course of further development of the products. The requested performance features are binding only when they are expressly agreed upon in the concluded contract.

All product designations may be trademarks or other rights of Siemens AG, its affiliated companies or other companies whose use by third parties for their own purposes could violate the rights of the respective owner.

