**SIEMENS** Ingenuity for life

# **Creating a European champion in Mobility to better serve our customers worldwide**

Analyst Call | Paris, September 27, 2017 Joe Kaeser, President and CEO Ralf P. Thomas, CFO

Unrestricted © Siemens AG 2017

siemens.com

### Notes and forward looking statements



This document contains statements related to our future business and financial performance and future events or developments involving Siemens that may constitute forward-looking statements. These statements may be identified by words such as "expect," "look forward to," "anticipate" "intend," "plan," "believe," "seek," "estimate," "will," "project" or words of similar meaning. We may also make forward-looking statements in other reports, in presentations, in material delivered to shareholders and in press releases. In addition, our representatives may from time to time make oral forward-looking statements. Such statements are based on the current expectations and certain assumptions of Siemens' management, of which many are beyond Siemens' control. These are subject to a number of risks, uncertainties and factors, including, but not limited to those described in disclosures, in particular in the chapter Risks in the Annual Report. Should one or more of these risks or uncertainties materialize, or should underlying expectations not occur or assumptions prove incorrect, actual results, performance or achievements of Siemens may (negatively or positively) vary materially from those described explicitly or implicitly in the relevant forward-looking statement. Siemens neither intends, nor assumes any obligation, to update or revise these forward-looking statements in light of developments which differ from those anticipated.

This document includes – in IFRS not clearly defined – supplemental financial measures that are or may be non-GAAP financial measures. These supplemental financial measures should not be viewed in isolation or as alternatives to measures of Siemens' net assets and financial positions or results of operations as presented in accordance with IFRS in its Consolidated Financial Statements. Other companies that report or describe similarly titled financial measures may calculate them differently.

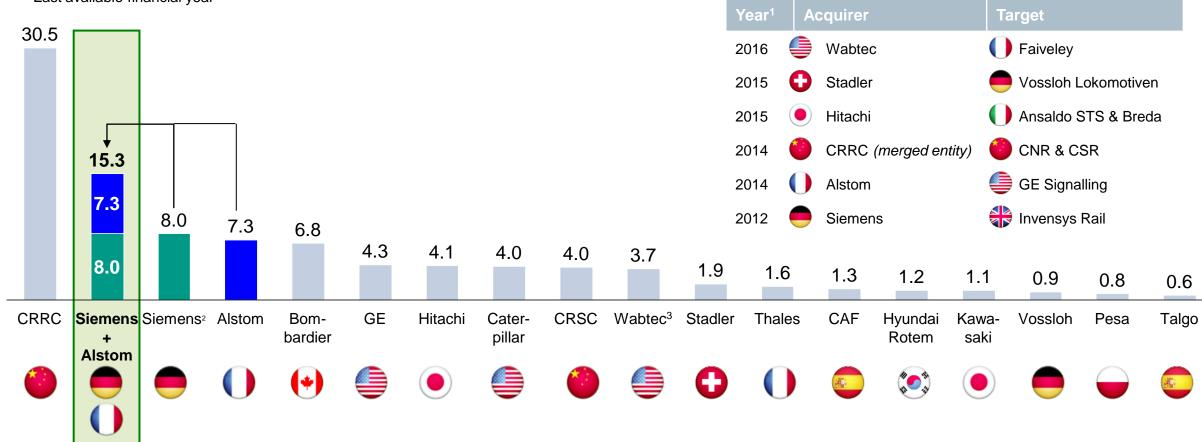
Due to rounding, numbers presented throughout this and other documents may not add up precisely to the totals provided and percentages may not precisely reflect the absolute figures.

# Our customers need an innovative and sustainable option to a dominant player in the industry



Revenue of rail activities (€bn) Last available financial year

#### Ongoing industry consolidation over last years...



1) Announcement date; 2) Including revenue related to Rail Traction Drives business currently reported in Process Industries & Drives; 3) Pro-forma including Faiveley

Unrestricted © Siemens AG 2017

Page 3 Paris, September 27, 2017

# Create a leading Mobility company with more than €60bn order backlog, €15bn revenue, and more than 60,000 experts



	Siemens FYE 30.09.2016	Alstom FYE 31.03.2017	<b>Combined pro forma</b> (Excl. synergies & implementation costs)
Order backlog	€26.4bn	€34.8bn	€61.2bn
Orders	€8.0bn	€10.0n	€18.0bn
Revenue	€8.0bn	€7.3bn	€15.3bn
Adjusted EBIT <sup>1</sup> Margin	€0.8bn 10.1%	€0.4bn <i>5.8%</i>	€1.2bn 8.0%
Employees <sup>2</sup>	29,500	32,800	62,300

Note: Siemens financial figures incl. Rail Traction Drives business currently reported in Siemens Division Process Industries & Drives

1) Adjusted Siemens EBIT including €110m pro-forma standalone savings

2) Siemens employee figure does not yet include transfers from central and support functions

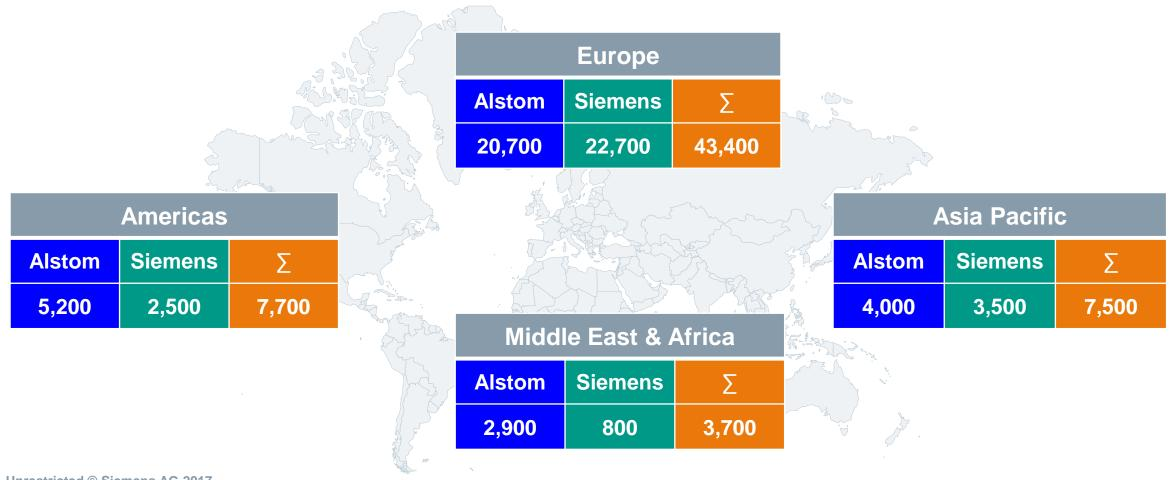


- 1/3 supply chain & procurement
- •1/3 SG&A
- 1/3 other scale impacts

**Unrestricted © Siemens AG 2017** 

### Global market presence will drive growth and localization in **SIEMENS** emerging markets – European footprint to be consolidated over time Ingenuity for Life

Overview of employees by region<sup>1</sup>



1)

Unrestricted © Siemens AG 2017

Page 5

Paris, September 27, 2017

Siemens employee figure does not yet include transfers from central and support functions



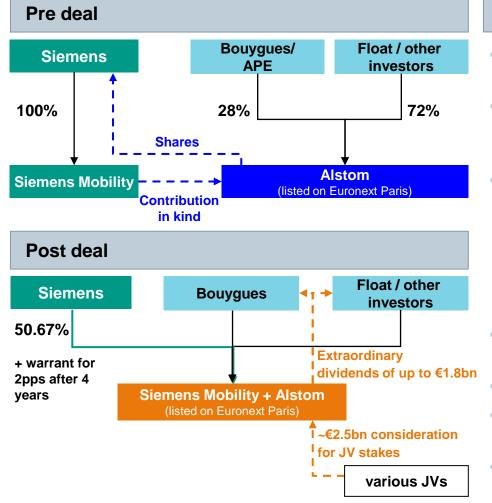
Areas of growth?	<ul> <li>Solid growth in mobility market with ~3-4% p.a. driven by urbanization, sustainable development, economic &amp; population growth, E-A-D</li> </ul>
Potential profit pool?	<ul> <li>Increased scale will make combined company stronger and more competitive to achieve double digit margins</li> <li>Combined digitalization capabilities along the entire value chain enhancing margins</li> </ul>
Why SIEMENS?	<ul> <li>Power to create a European champion with global reach</li> <li>Bundle know-how and innovation power to create a European technology leader</li> <li>Providing digital industrial technologies from the leading industrial player in Automation and Digital Enterprise to the new Mobility entity for the benefit of its global customers</li> <li>Taking responsibility to create a sustainable European option for all stakeholders</li> </ul>
Synergetic value?	<ul> <li>€470m run-rate synergies expected latest 4 years after closing – all cost related (~50% to be reached in year 2 post closing)</li> <li>NPV of €4.7bn</li> </ul>
Paradigm shifts?	<ul> <li>NONE in a sense of changing business model</li> <li>BUT: Dominating competitor and industrial policy of its home country create long-term threat for competitors and thus, for customers' choices in the long run</li> </ul>

#### Unrestricted © Siemens AG 2017

Page 6

### Merger of equals with listing in France and HQ in Paris Siemens controls the combined business





#### Key deal terms

- Merger of Siemens Mobility division plus Rail Traction Drives (currently in PD) with Alstom
- Siemens' stake will be 50% on a fully diluted basis; secures majority at closing and going forward; Siemens to receive a warrant for 2pps with strike price to be determined as of effective date
- Alstom's existing shareholders to receive extraordinary dividends:
  - Control Premium: €4.00 per share (~€0.9bn) paid by Alstom and economically borne by Siemens (~13% of Alstom's unaffected share price as of Sep. 20, 2017 )
  - Up to €4.00 per share (~€0.9bn) after Alstom will have exercised its put options for various JVs (~€2.5bn)
- Exclusivity agreement until signing of the already fully agreed Business Combination Agreement with break-fee of €140m
- Bouygues, French and German State supporting the transaction
- Mobility Solutions HQ in Germany, Rolling Stock HQ in France; HQ in Paris and listed on Euronext
- Board: 11 members, 6x Siemens (incl. chairperson), 4x independent directors, CEO of NewCo
- Management continuity ensured, current Alstom CEO will lead NewCo

Unrestricted © Siemens AG 2017

Page 7

Paris, September 27, 2017

# Ensuring long-term competiveness by unlocking substantial synergy potential – 50% reached by year 2 post closing



Annual synergies pre-tax run-rate, achieved latest in

vear 4

#### Key measures

- · Consolidation of supplier base and procurement activities as well as making use of best-of-best contract terms
- · Economies of scale in functional and operational areas
- Optimization and refocusing of sales efforts
- Harmonization and alignment of operational activities, in particular exploiting scale benefits
- NPV of synergies €4.7bn
   €470m

   "Quick" realization
   Image: Contemport of the synergies of the synergies

   Supply chain management & G&A, sales & other functions
   Scale effects in all industrial areas
   Cost synergies

### Merger goals are sustainable and attractive in the long term

1) Means EBIT margin adjusted

Unrestricted © Siemens AG 2017

Page 9 Paris, September 27, 2017

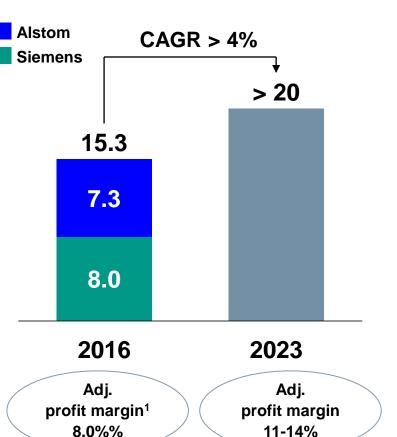
**Deal cash-neutral for Siemens** with contribution of Siemens Mobility division plus Rail Traction Drives business in exchange for shares in Alstom

- Extraordinary dividends incl. control premium financed with Alstom liquidity
- Pension underfunding as well as project related financing will be transferred as part of Siemens's transaction perimeter
- Attractive synergies with upside: €470m expected latest four years after closing; NPV of €4.7bn
- EPS accretive after 2 years post closing

**Financial impact for Siemens** 

- Double-digit margins expected to kick in by FY 2020
- Listing as a public company provides flexibility

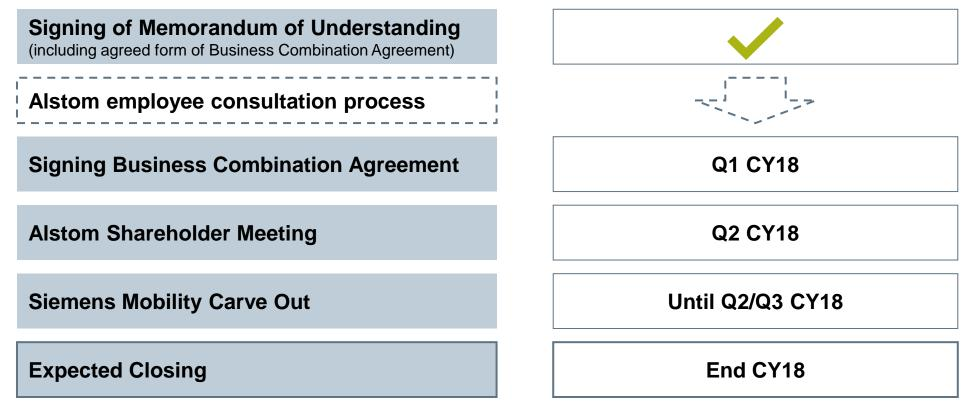
Pro-forma combined revenue (in €bn)





### **Next steps**





Closing conditions include:

- Merger control clearances
- Mandatory Takeover Waiver process and clearance by French Market Regulator AMF
- MINEFI clearance (French State foreign investment control)
- Approval by Alstom's shareholder meeting (2/3 of present votes needed; Bouygues will vote for the deal)

Unrestricted © Siemens AG 2017

Page 10 Paris, September 27, 2017

**Questions and Answers** 



## **Q&A** – your questions, please

Unrestricted © Siemens AG 2017

Page 11 Paris, September 27, 2017

### **Siemens Contacts Investor Relations**





### **Investor Relations**

Internet:	www.siemens.com/investorrelations
Email:	investorrelations@siemens.com
IR-Hotline:	+49 89 636-32474

Unrestricted © Siemens AG 2017